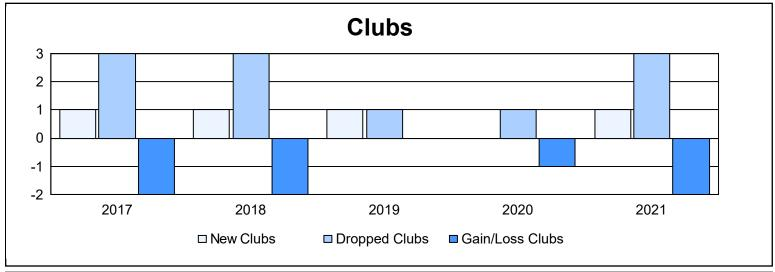
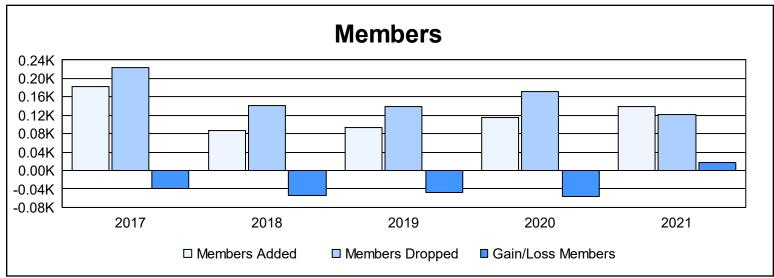
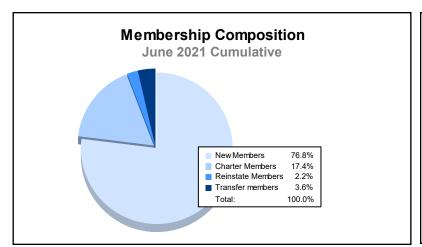
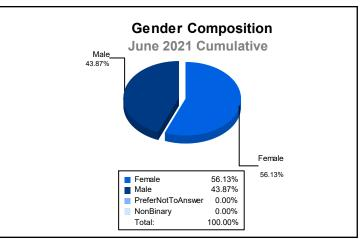
District D 5 As of June 2021 Cumulative

Year	New Clubs	Dropped Clubs	Gain/ Loss Clubs	New Members	Charter Members	Reinstate Members	Transfer Members	Total Member Added	Total Members Dropped	Gain/ Loss Members
2016-2017	1	3	-2	113	57	11	2	183	223	-40
2017-2018	1	3	-2	55	23	5	3	86	141	-55
2018-2019	1	1	0	38	41	14	0	93	140	-47
2019-2020	0	1	-1	53	46	16	0	115	171	-56
2020-2021	1	3	-2	106	24	3	5	138	121	17
Average	1	2	-1	73	38	10	2	123	159	-36









MBR0065 Page 2 of 2 5/10/2022 2:54:09AM